FOREWORD

The Office of the Registrar of Newspapers for India, popularly known as RNI, continues to provide valuable service to the publishers of daily newspapers and periodicals from across the country since its establishment on 1st July, 1956. As a Nation we have reasons to rejoice that the publishing industry in India has grown by leaps and bounds during the last six decades providing the right fillip to literacy growth and thereby improvement in living standards.

The compilation of an Annual Report on the print media in the country is one of the most important statutory functions of RNI under Section 19(G) of the Press and Registration of Books Act, 1867. The report, "Press in India" submitted to the Central Government every year is a detailed analysis of the Print media scenario in the country. So far, RNI has brought out 61 reports of "Press in India" since 1957 and I am very glad to present the 62nd report of the same. The report lays special focus on circulation pattern of newspapers based on claimed circulation figures in the Annual Statements submitted to RNI.

As a step towards realizing Digital India dream, RNI is in the process of digitizing its various services. Online filing of Annual Statements, started in 2014, is a major success with 31,717 registered publications submitting their statements for the year 2017-18.

Encouraged by the successful implementation of e-filing of Annual Statements, digitization of title application and registration processes are also in the offing. Other services that are already in place include facility to view online the status of title verification and registration, and list of existing and de-blocked titles, sending status update of applications through SMS and e-mail, online download of Certificate of Registration and an effective Public Query Response Cell to help publishers. As part of the modernization plan, the official website of RNI (rni.nic.in) has been relaunched recently further enhancing the quantity and quality of information and guidance to publishers. I call upon the publishing industry to optimize the use of our website and help us to provide enhanced services.

We sincerely hope this report will be of immense help to print media, media analysts and research scholars to get hold of accurate and reliable data on print media in the country. We expect 'Press in India' to serve as a guide for aspiring publishers and public in general.

I am happy to record my appreciation to the team of RNI officials for their sincere efforts in bringing out 'Press in India 2017-18' on time. My sincere gratitude to Hon'ble Minister of State for Information & Broadcasting (IC) and Minister of State for Youth Affairs and Sports (IC), Col. Rajyavardhan Rathore, Secretary in the Ministry of Information & Broadcasting, Shri Amit Khare and other officials of the Ministry of Information & Broadcasting for their unstinted support and guidance.

EDITORIAL TEAM

Chief Editor : K, Ganesan

Press Registrar

Editor : K, Satish Nambudiripad

Additional Press Registrar

Himani Sarad

Rajeev Kumar Bhardwaj Deputy Press Registrars

Sub-Editor : Pushpavant

Asstt. Press Registrar

Analyzed & Prepared by : Surya Bhushan Chaturvedi

Senior Statistical Officer

Ghanshyam Singh

Junior Statistical Officer

Technically Assisted by : K, Ezhilan

Principal System Analyst

Gautam Kumar Gupta (NIC)

Sonia Bitaan (NIC)

The source of information for this Report is Annual Statements, e-filed by publishers of registered publications (newspapers and periodicals), as required under Section 19(D) of the Press and Registration of Books Act, 1867. Out of 1,18,239 registered publications, as on 31st March 2018, 31,717 publishers filed their Annual Statements online for the year 2017-18.

For detailed information may logon to http://www.rni.nic.in

CONTENTS

INTRODUCTORY CHAPTER	Page
A BRIEF HISTORY AND FUNCTIONING OF THE RNI OFFICE	1-10
CHAPTER 1	1-10
CHAPTERI	
GENERAL REVIEW	11-15
Analysis of Daily Publications – Analysis of Periodicals – Language-wise Analysis – State-wise Analysis – Circulation Patterns – Circulation Levels – Ownership – Contents – Government Publications – Registered Publications – Miscellaneous Publications	
CHAPTER 2	
ANALYSIS OF REGISTERED PUBLICATIONS	16-37
Profile of New Publications – Ceased Publications – Dailies – Periodicals – Languagewise Analysis – State-wise Analysis – Concentration – Numerical Analysis – Languagewise Analysis – List of Publications Established More Than 100 Years Ago	
CHAPTER 3	
PUBLICATIONS WHICH FILED ANNUAL STATEMENT FOR 2017-18	38-48
Dailies – Periodicals – Language-wise Analysis – State-wise Analysis – Concentration – Language-wise Analysis – Numerical Analysis	
CHAPTER 4	
CIRCULATION OF PUBLICATIONS	49-67
Dailies – Periodicals – Language-wise Circulation – State-wise Circulation – Circulation – Language-cum State-wise Circulation – Distribution Patterns – Circulation Patterns – Average Circulation – Centre-wise Circulation – Circulation Levels	
CHAPTER 5	
OWNERSHIP OF PUBLICATIONS	68-312
Periodicity-wise - Language-wise - State-wise - Circulation-wise - Common Ownership	
CHAPTER 6	
CIRCULATION OF DAILY PUBLICATIONS	313-328
Language-wise Analysis – Circulation-wise Analysis – Centres of Publication – State-wise Analysis – Working of Publications – Correspondents – Reporters – Editorial Staff – Other Staff – Advertisements – Government Advertisements – Pages, Page Area and Price – Advertising Space – Home and Foreign News	

CHAPTER 7

APPENDIX II

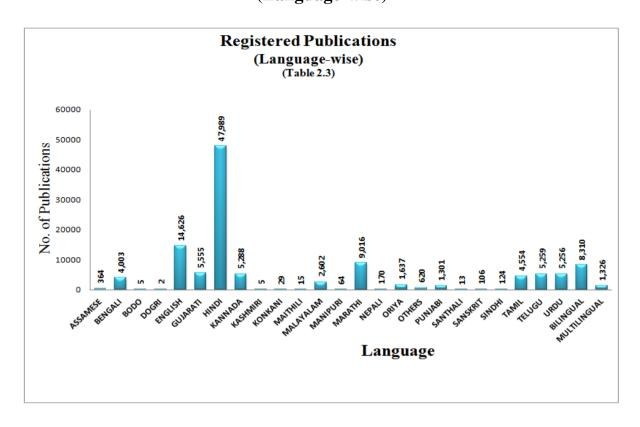
CIRCULATION OF WEEKLIES AND OTHER PERIODICALS 329-344 Language-wise - State/U.T.-wise - Contents - Government Publications, Central Government Publications - State Government Publications - Largest Circulated Government Publication – Central Government **CHAPTER 8** LANGUAGE-WISE STUDY OF THE PRESS 345-365 The print media in Principal Languages – Assamese – Bengali – Bodo – Dogri – English - Gujarati - Hindi - Kannada - Kashmiri - Konkani - Maithili - Malayalam - Manipuri - Marathi - Nepali - Odia - Punjabi - Sanskrit - Santhali - Sindhi - Tamil - Telugu -Urdu – Other Languages – Bi-lingual-Multi-lingual **CHAPTER 9** PRESS IN STATES AND UNION TERRITORIES 366-425 Andaman & Nicobar Islands - Andhra Pradesh - Arunachal Pradesh - Assam - Bihar -Chandigarh - Chhattisgarh - Dadra & Nagar Haveli - Daman & Diu - Delhi - Goa -Gujarat – Haryana – Himachal Pradesh – Jammu & Kashmir – Jharkhand – Karnataka – Kerala – Lakshadweep – Madhya Pradesh – Maharashtra – Manipur – Meghalaya – Mizoram - Nagaland - Odisha - Puducherry - Punjab - Rajasthan - Sikkim - Tamil Nadu – Telangana – Tripura – Uttarakhand – Uttar Pradesh – West Bengal **CHAPTER 10** MISCELLANEOUS PUBLICATIONS 426-435 Language-wise Analysis - Periodicals - State-wise Analysis - Circulation - Foreign Mission's Publications - Registered Publications of Foreign Missions (Language, Periodicity & Place of Publication) APPENDIX I (DAILIES AND PERIODICALS) 436-985

Languages and Dialects in which Newspapers & Periodicals are published in India

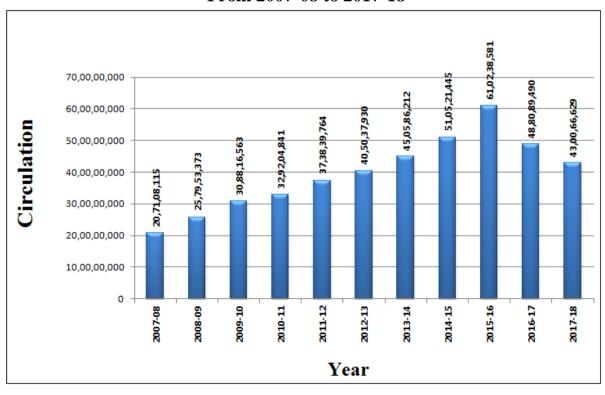
986-989

State-wise List of Publications which filed Annual Statement during 2017-18

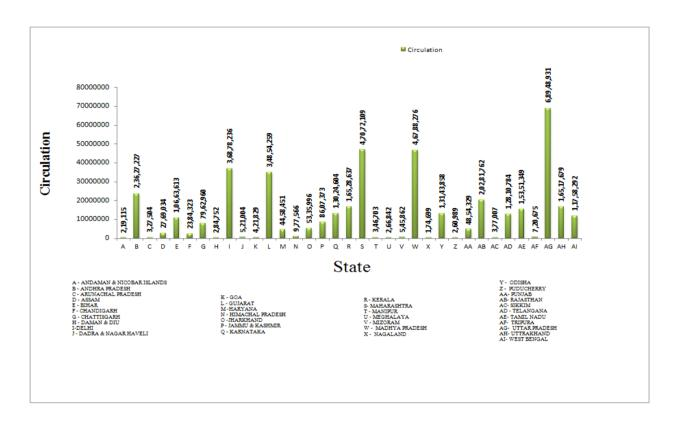
Registered Publications during 2017-18 (Language-wise)



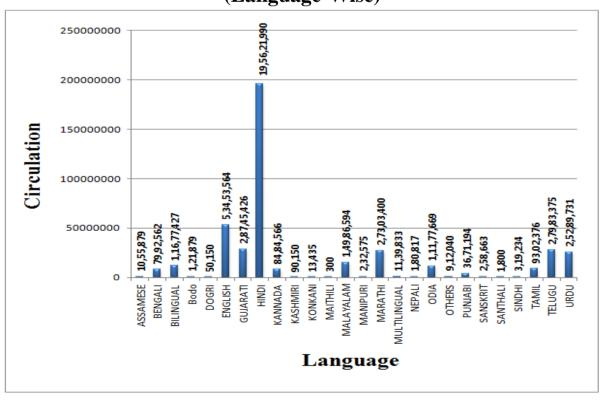
Total Circulation of Registered Publications From 2007-08 to 2017-18



State/UT -Wise Circulation during 2017-18



Circulation of Publications during 2017-18 (Language-Wise)



The definitions of the terms and abbreviations used in this report are:

Newspaper Any printed periodical work containing public

news or comments on public news. (However, for study purpose the word "publication" has been used for all printed periodicals irrespective of

periodicity).

Circulation Average number of copies sold and distributed

free per publishing day.

Big Publication A publication with a circulation of more than

75,000 copies per publishing day.

Medium Publication A publication with a circulation between 25,001

and 75,000 copies per publishing day.

Small Publication A publication with a circulation up to 25,000

copies per publishing day.

Periodicity The time gap between two issues of a publication

(daily, weekly, fortnightly, monthly etc.).

Other Periodicals Periodicities other than daily, tri/biweekly,

weekly, fortnightly, monthly, quarterly and

annual.

Claimed Circulation Circulation figure claimed by a publisher in his

Annual Statement filed under the Press and

Registration of books Act, 1867.

Accepted Circulation Circulation verified by the Press Registrar.

Common Ownership Units A publication establishment owning two or more

newspapers of which at least one is a daily.

P.R.B. Act Press and Registration of Books Act, 1867 as

amended from time to time.

ABBREVIATIONS USED IN TABLES

Classification of Newspapers					
News and Current Affairs	NCA				
Religion and Philosophy	RAP				
Literary and Culture	LAC				
Commerce and Industry	CAI				
Medicine and Health	MAH				
Films	FIL				
Social Welfare	SOW				
Labour	LAB				
Education	EDU				
Law and Public Administration	LAP				
Engineering and Technology	EAT				
Agriculture and Animal Husbandry	AAH				
Children	СНІ				
Transport and Communication	TAC				
Insurance, Banking and Co-operation	IBC				
Science	SCI				
Finance and Economics	FAE				
Women	WOM				
Arts	ART				
Radio and Music	RAM				
Sports	SPO				
Unclassified	UNC				
School College Magazines	SCM				
Market Reports and Bulletins	MRB				
Ownership of Newspapers					
Public Limited Company	PUB				
Private Limited Company	PVT				
Individual	IND				
Firm or Partnership	FOP				
Trust	TRU				
Society or Association	SOA				
Organ of Political Parties	OPP				
Educational Institutions	EDI				

The Highlights of the Indian Press in 2017-18 (As on 31st March, 2018)

		, ,	
1	 The Total Number of Registered Publications i) Newspaper category (Daily, Tri/Bi-weekly periodicities) ii) Periodicals category (other periodicities) 	:	1,18,239 17,573 1,00,666
2	The number of new publications registered during 2017-18	:	3,704
3	Number of publications ceased during 2017-18		285
4		:	203
4	Percentage of growth of total registered publications over the previous year	:	2.98 %
5	The largest number of publications registered in any Indian language (Hindi)	:	47,989
6	The second largest number of publications registered in any language other than Hindi (English)	 :	14,626
7	The State with the largest number of registered publications (Uttar Pradesh)	:	17,992
8	The State with the second largest number of registered publications (Maharashtra)	:	16,241
9	The number of publications that submitted Annual Statements (This figure includes 1,600 Misc. publications)	:	31,717
10	The total claimed circulation of publications during 2017-18 i) Hindi Publications ii) English Publications iii) Urdu Publications	:	43,00,66,629 19,56,21,990 5,34,53,564 2,52,89,731
11	The largest number of publications that submitted Annual Statements in any Indian language (Hindi).	:	15,327
12	The second largest number of publications that submitted Annual Statements in any language (English).	:	2,393
13	The largest circulated Daily: "Ananda Bazar Patrika", Bengali, Kolkata.	:	11,18,440
14	The Second largest circulated Daily: "Hindustan Times" English, Delhi.	:	9,57,176
15	The largest circulated Hindi Daily: "Punjab Kesari", Jalandhar	:	7,18,563
16	The largest circulated Multi-edition Daily: "Dainik Bhaskar", Hindi. (58 editions)	:	51,19,720
17	The second largest circulated Multi-edition Daily: "The Times of India", English. (34 editions)	:	43,34,769
18	The largest circulated Periodical: "Sunday Times of India", English/Weekly edition, Mumbai.	:	8,18,768
19	The largest circulated Periodical in Malayalam: "Vanitha", Malayalam/Fortnightly edition, Kottayam.		5,84,261
20	Total Title Applications Received	:	17,113
	i) Titles Approved	:	4,523
	ii) Titles Deblocked	:	18,386